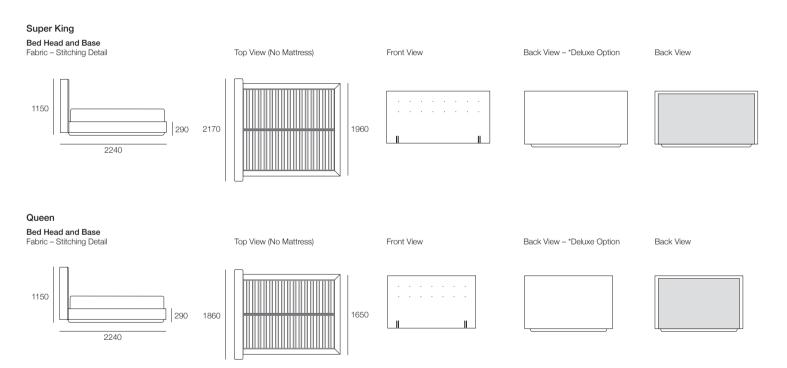
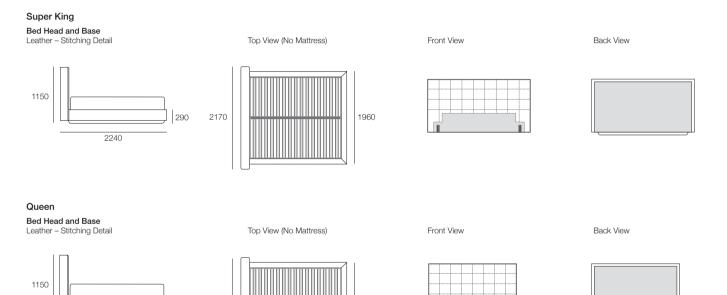




kingliving.com



Effective September 2017. \*\*Some Bed Head upholstery options use Tricot (indicated above in grey). \*Deluxe Option available in Fabric only. Mattress not included – price extra. As King Living has a policy of continuous improvement, changes to products and specifications may be made without prior notice. Images and drawings are representative of design only. Any additional components and/or accessories shown are not included.

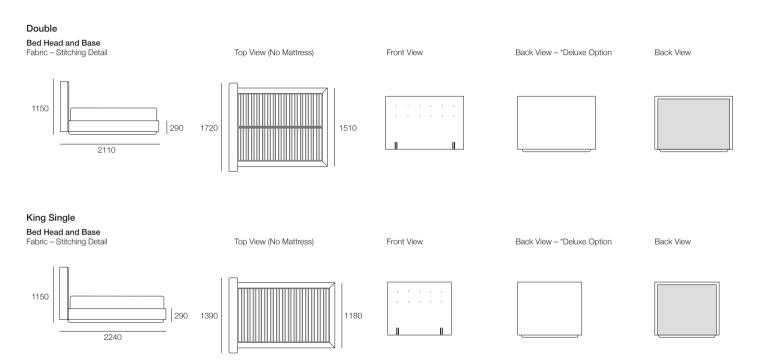


1650

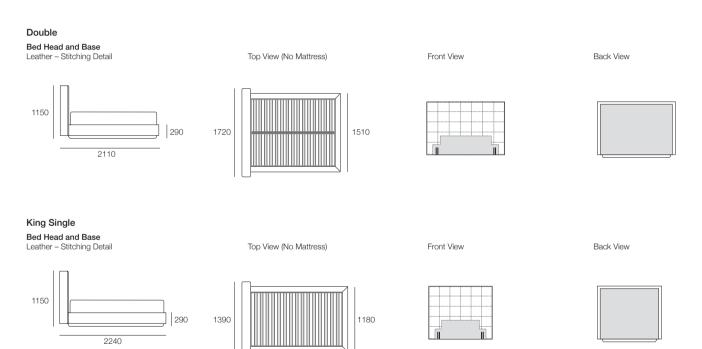
1860

2240

Effective September 2017. \*\*Some Bed Head upholstery options use Tricot (indicated above in grey). Mattress not included – price extra. As King Living has a policy of continuous improvement, changes to products and specifications may be made without prior notice. Images and drawings are representative of design only. Any additional components and/or accessories shown are not included.



Effective September 2017. \*\*Some Bed Head upholstery options use Tricot (indicated above in grey), \*Deluxe Option available in Fabric only. Mattress not included – price extra. As King Living has a policy of continuous improvement, changes to products and specifications may be made without prior notice. Images and drawings are representative of design only. Any additional components and/or accessories shown are not included.



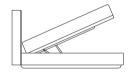
Effective September 2017. \*\*Some Bed Head upholstery options use Tricot (indicated above in grey). Mattress not included – price extra. As King Living has a policy of continuous improvement, changes to products and specifications may be made without prior notice. Images and drawings are representative of design only. Any additional components and/or accessories shown are not included.

# Serenade Soft Storage Bec Design Features





Upholstered base encloses a generous storage compartment.



Storage Access

Engineered Steel Frame opens easily to access storage.



#### Bed-making

Engineered Steel Frame lifts further into the bed-making position.

#### Mattress Weight Limits:

If you're using an existing mattress, or one from another manufacturer/supplier, with your King Living Storage Bed, please adhere to the following mattress weight capacities:

	Maximum Mattress Weight	Sleep+ 6000 Mattress	Sleep+ 8000 Mattress	Sleep+ 9008 Mattress
Gas Lift	65kg	King / Queen	King / Queen	
Gas Lift Plus	80kg			King / Queen