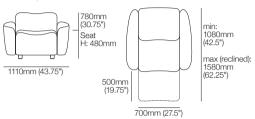


## King Cinema Premiere General Information

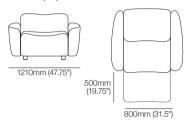
### King Cinema Premiere Chair 700R

Front View | Top View



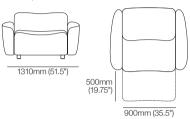
## King Cinema Premiere Chair 800R

Front View | Top View



### King Cinema Premiere Chair 900R

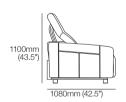
Front View | Top View

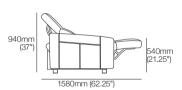


## King Cinema Premiere Chair Modules: 700R: 800R: 900R

General Side View Chair Positions (SMART Pocket Shown): Closed | Headrest Up | Open (Reclined)







Effective December 2024. King Cinema Premiere uses TouchGlide® Technology. The weight limit for the recliner mechanism used in King Cinema Premiere is 130kg (286.5lb). The weight limit for King Cinema Premiere footrest is 15kg (33lb). As King Living has a policy of continuous improvement, changes to products and specifications may be made without prior notice. Images and drawings are representative of design only. Accessories not included the programment of the product and specification only. Accessories not included the programment of the product products and specifications may be made without prior notice. Images and drawings are representative of design only. Accessories not included the programment of the product products are provided to the programment of the product products and products are presentative of design of the products and products are presentative of design of the products and products are presentative of design of the products are presentative of design of the products and products are presentative of design of the products are presented in the presented in the products are presented in the presented

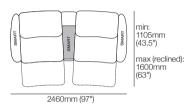
IMPORTANT: ALWAYS FULLY RETRACT THE FOOTREST BEFORE SITTING IN OR GETTING OUT OF THE RECLINER. To avoid damage to your recliner, the reclining function should only be operated when you are seated in the recliner. Any open footrests, which have a 15kg (33lb) weight limit, must be closed before getting out of or into the seat. Sliding forward over the footrest to get out of the seat or getting into a fully reclined seat may cause damage to the mechanism of the recliner and can result in the sofa tipping forward in extreme cases. This built-in tipping point was specifically designed to preserve the integrity of the mechanism if too much pressure is placed on it and to avoid permanent damage. Damage caused by improper use of Recliners will not be covered under Warranty.

# King Cinema Premiere Packages | SMART Pocket Accessories

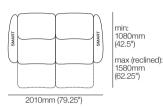
King Cinema Premiere 3-Seater 800R MEDIA SMART Top View



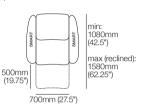
King Cinema Premiere 2.5-Seater 900R MEDIA SMART Top View



King Cinema Premiere 2-Seater 800R SMART Top View



King Cinema Premiere Armchair 700R SMART Top View



## Optional SMART Pocket Accessories





## Charge Table 350 Round

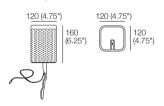


## King Sofa Light LED



## Sonos Bracket

Compatible with: Sonos Play 1; Sonos One; Sonos One SL



Effective December 2024. King Cinema Premiere uses TouchGlide® Technology. The weight limit for the recliner mechanism used in King Cinema Premiere is 130kg (286.5lb). The weight limit for King Cinema Premiere footrest is 15kg (33lb). As King Living has a policy of continuous improvement, changes to products and specifications may be made without prior notice. Images and drawings are representative of design only. Accessories not included.

IMPORTANT: ALWAYS FULLY RETRACT THE FOOTREST BEFORE SITTING IN OR GETTING OUT OF THE RECLINER. To avoid damage to your recliner, the reclining function should only be operated when you are seated in the recliner. Any open footrests, which have a 15kg (33lb) weight limit, must be closed before getting out of or into the seat. Sliding forward over the footrest to get out of the seat or getting into a fully reclined seat may cause damage to the mechanism of the recliner and can result in the sofa tipping forward in extreme cases. This built-in tipping point was specifically designed to preserve the integrity of the mechanism if too much pressure is placed on it and to avoid permanent damage. Damage caused by improper use of Recliners will not be covered under Warranty.

## King Cinema Premiere Media Consoles | Media Wedges

#### King Cinema Media Console Compact SMART King Cinema Media Console Wide SMART Top View | End View | Side View Top View | End View | Side View 440mm 440mm (17.5")1030mm (40.5") 1030mm (40.5") 130mm 1030mm (40.5") 210mm 1030mm (40.5") (5.25")(8.25")King Cinema Media Console Wedge Storage Wide SMART Charge King Cinema Media Console XW Storage SMART / or Closed: Top View | End View | Side View King Cinema Media Console XW Storage SMART Charge Closed: Top View | End View | Side View 470mm 470mm (18.5") (18.5")1020mm (40.25") 1020mm (40.25") 310mm 1020mm (40.25" 300mm 1020mm (40.25") (12.25")(11.75")Open: Top View | End View | Side View Open: Top View | End View | Side View 540mm 540mm (21.25")(21.25")

Effective December 2024. King Cinema Premiere uses TouchGlide® Technology. The weight limit for the recliner mechanism used in King Cinema Premiere is 130kg (286.5lb). The weight limit for King Cinema Premiere footrest is 15kg (33lb). As King Living has a policy of continuous improvement, changes to products and specifications may be made without prior notice. Images and drawings are representative of design only. Accessories not included.

IMPORTANT: ALWAYS FULLY RETRACT THE FOOTREST BEFORE SITTING IN OR GETTING OUT OF THE RECLINER. To avoid damage to your recliner, the reclining function should only be operated when you are seated in the

IMPORIANT: ALWAYS FULLY RETRACT THE FOOTREST BEFORE SITTING IN OR GETTING OUT OF THE RECLINER. To avoid damage to your recliner, the reclining function should only be operated when you are seated in the recliner. Any open footrests, which have a 15kg (33lb) weight limit, must be closed before getting out of or into the seat. Sliding forward over the footrest to get out of the seat or getting into a fully reclined seat may cause damage to the mechanism of the recliner and can result in the sofa tipping forward in extreme cases. This built-in tipping point was specifically designed to preserve the integrity of the mechanism if too much pressure is placed on it and to avoid permanent damage. Damage caused by improper use of Recliners will not be covered under Warranty.